

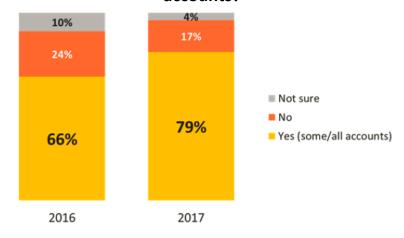
Appendix

Methodology

Data was collected from 2,035 respondents via an online survey. The data collected was weighted against the demographics of Singapore's general population by gender, race and age.

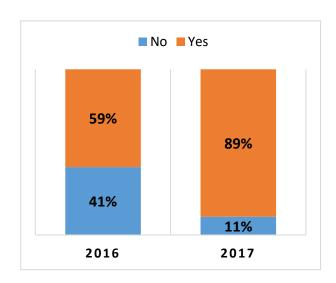
Chart A

Where the option is available, do you have 2FA enabled for your online accounts?



Base (n): 2016: N=2000; 2017: 2035 - Single answer

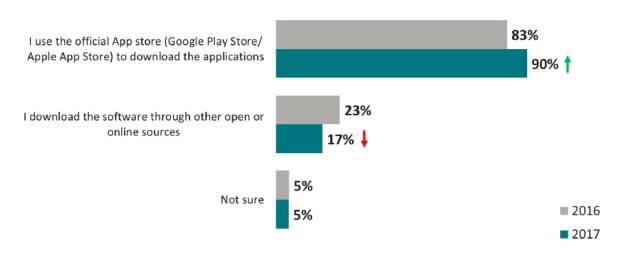
Chart B Do you conduct a virus scan on the downloaded files / external devices before opening / using them?



(Question & Variable Labels based off from 2016 version) Base: Respondents who use cloud storage or external devices - 2016: N=1805 | 2017: N=1796

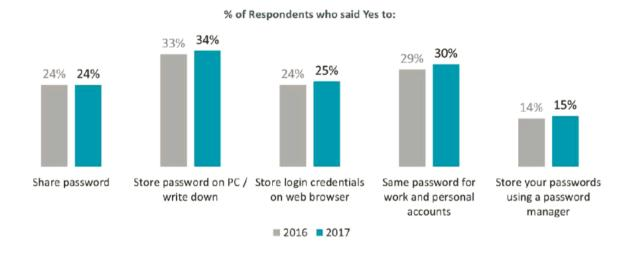
Chart C

How do you download mobile applications?



Respondents may choose more than one option Base (n): 2016: N=1903; 2017: N=1940

Chart D



Base (n): 2016: N=2000; 2017: N=2035

Chart E

How often do you change your passwords for the following accounts?

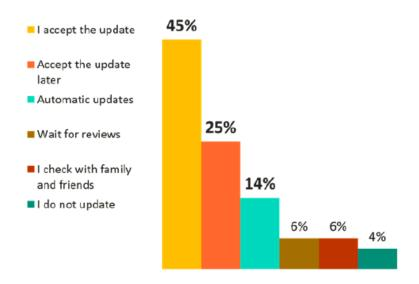
Frequency of updating password by Account types



Base (n): 2016: N=2000; 2017: N=2035

Chart F

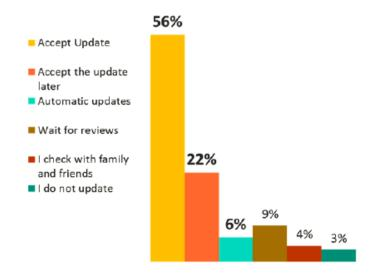
What do you normally do when a software update is available for your home computer?



Base (n): Respondents who have a computer at home – 2017: N=1934

Chart G

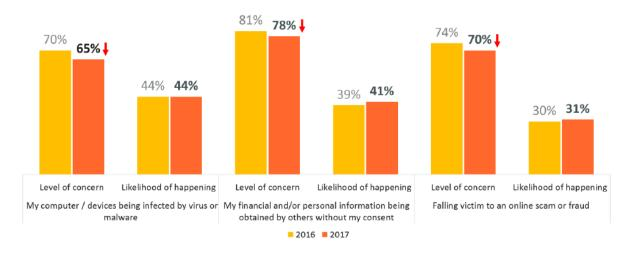
What do you normally do when an update is available for your mobile devices?



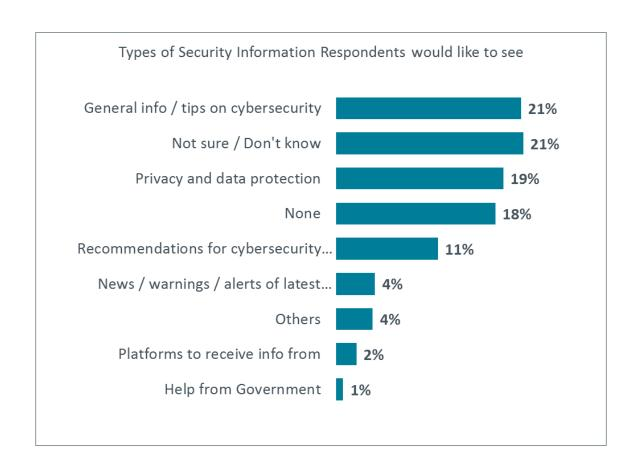
Base (n): Respondents who install any apps on mobile devices - 2017: N=1940

Chart H

To what extent are you concerned about the following scenarios? How likely do you think the following scenarios will happen to you?



Level of concern – percent Moderately & Extremely concerned Likelihood of happening – percent Somewhat & Extremely likely Base (n): 2016: N=2000; 2017: N=2035



Base (n): Respondents who were unaware of cybersecurity messages in 2017: N=1107

Multiple answers – Answers do not add up to 100 percent